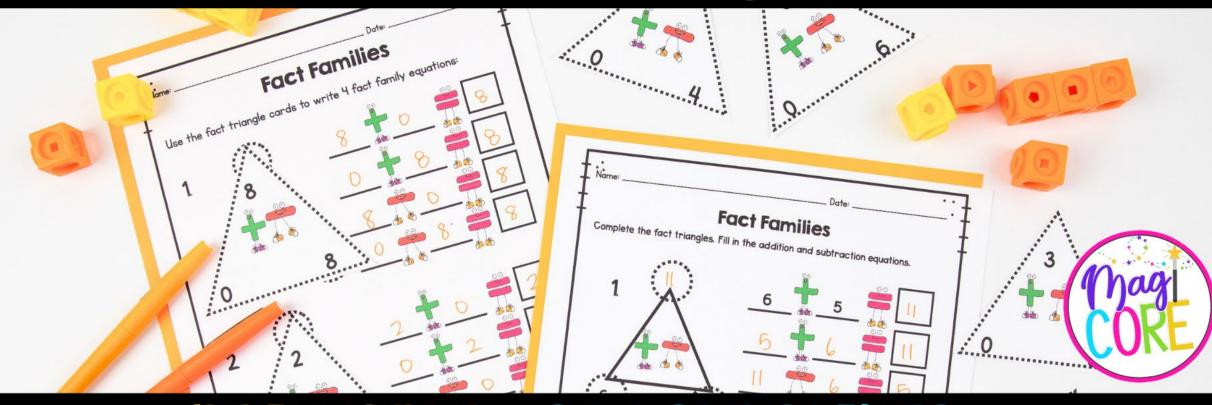
FLUENCY TO 20

2nd Grade

FACT FLUENCY



PRINTABLE • GOOGLE SLIDES

WHAT'S INSIDE?

2nd Grade

FACT FLUENCY

Table of Contents

- Pedagogy
- 2. Vocabulary
- 3. Fact Fluency Strategy Songs
- 4. Fact Fluency Strategy Anchor Charts
- 5. Fact Fluency Quizzes 0-10
- 6. Mixed, Doubles, Doubles +1, Doubles +2 Quizzes
- 7. Student Recording Graph for Fact Quizzes
- 8. Number Cards Fact Fluency Games and Centers
 - Monster Number Cards
 - Card Game Monster Friend Tens
 - Card Game Make 20 With Go Fish
 - Card Game Doubles Pot
 - Card Game Doubles Pot Arrays
- 9. Additional Fact Fluency Games and Centers
 - Make Ten With Ten Frames
 - Hideaway
 - Fact Families Game
 - There and Back Again Game
- 10. Fact Fluency Fact Family Triangles
- II. Triangle Fact Family Worksheets





The Google Slides version of this resource requires that you make a copy of the resource to your own Google Drive.

CLICK HERE TO MAKE A COPY OF THIS RESOURCE TO YOUR GOOGLE DRIVE

* You MUST have a Google account in order to access this resource. <u>Click HERE</u> if you need help setting up a Google account.

PRINTABLE PDFs and INTERACTIVE DIGITAL VERSIONS included


- Addition and Subtraction Fact Fluency to 20
- Quizzes to assess all fast facts to 20
- AND links to interactive digital versions

Printable & Digital Links Included




QUIZZES

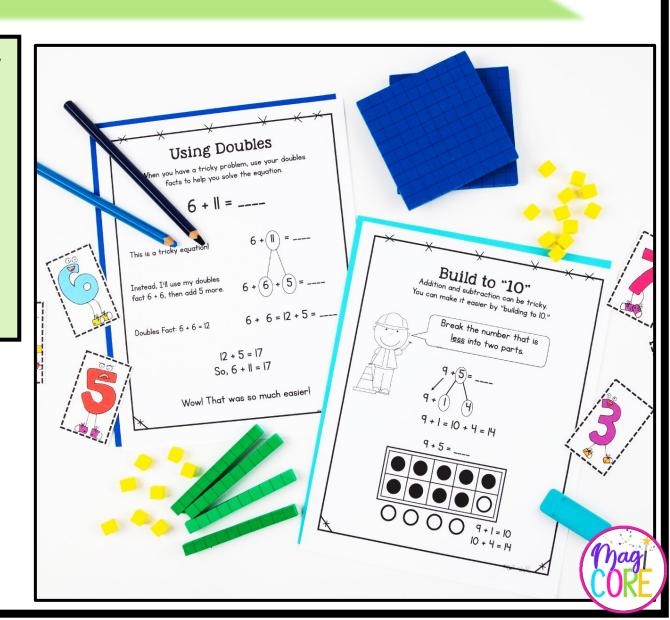
- Quizzes assessing fact fluency to 20.
- Addition and Subtraction facts.
- Quizzes also assess doubles facts, near doubles, and mixed doubles!
- Paired with a student tracker to monitor progress.



SONGS AND ANCHOR CHARTS

- Anchor Charts demonstrating a variety of fluency strategies.
- Highlight addition and subtraction strategies.
- Original songs and videos to keep students engaged!

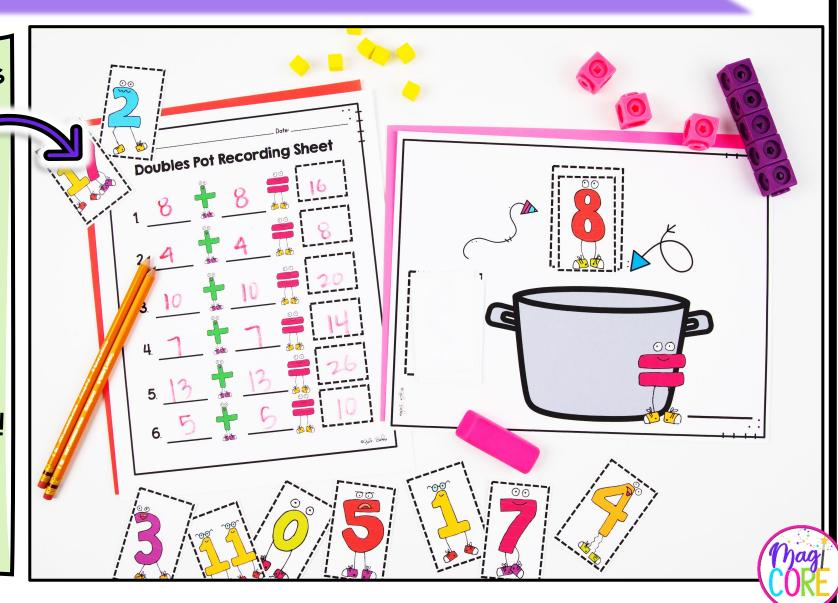




CENTER GAMES & ACTIVITIES

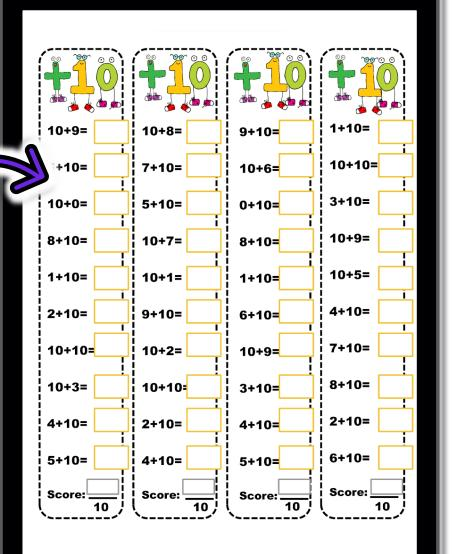
 5 Fact Fluency Card Games with universal playing cards.

- 4 additional engaging and fun center activities to reinforce various fact fluency skills.
- Games can be utilized and played throughout the year!
- Individual, pairs, and group games.




DIGITAL VERSION


- Google Classroom Friendly!
- Interactive Google Slides for practicing addition and subtraction fact fluency.
- Students stay engaged while demonstrating mastery online.
- All the elements of the printed version, but on Google Slides.
- Even card game centers included in the digital version!



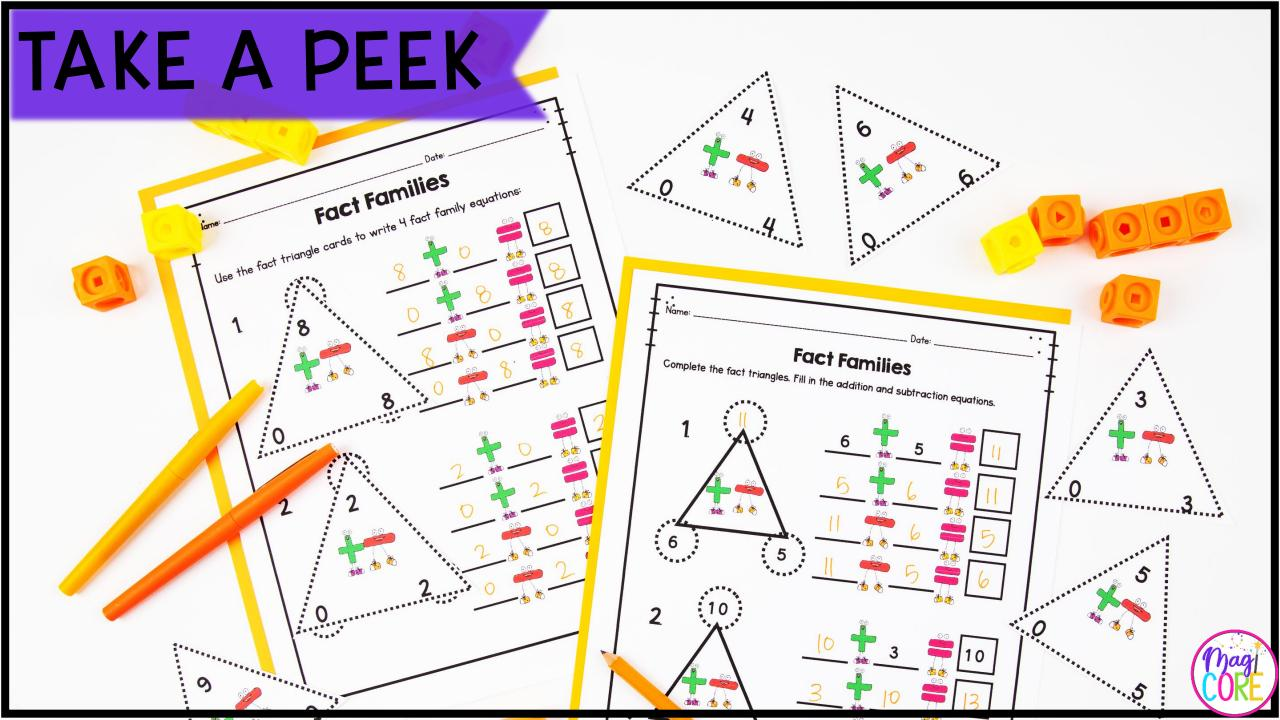
STUDENT TRACKING

- Student Recording Graphs to monitor fluency progress.
- Recording Graphs for Addition and Subtraction Facts.
- Quick and easy data points for teachers.









AND ANOTHER PEEK Doubles Doubles Fac amilies Doubles 3+3= 6+6= 10+10= 3+3= Build to "10" Addition and subtraction can be tricky. 5+5= You can make it easier by "building to 10." 2+2= Break the number that is 7+7= 9+9= less into two parts. 9+9= 4+4= 6+6= 8+8= 5+5= Doubles Pot Recording Sheet +10= Using Doubles When you have a tricky problem, use your doubles 20 Doubles Pot facts to help you solve the equation. 6+11=---•Number Cards ·Recording Sheet Take turns choosing a card from the number cards deck. 3. Put your card into the "doubles pot." What should. Fact Families 3. Yut your card into the "doubles Pot." What should be a come out? Record your equation and answer on come out? Record your equation and answer on the come out? Fact Families are a group of numbers that are related, just like a family. They work together to make related addition and Your recording sheet. 4. Continue playing until each partner has filled up y doubles subtraction facts. add 5 more. 6+6=12+5=--their recording sheet. Note - Wild cards can be any number 6+6=12 We are a Fact Family. So, 6 + 11 = 17 Welcome to Wow! That was so much easier! our home!