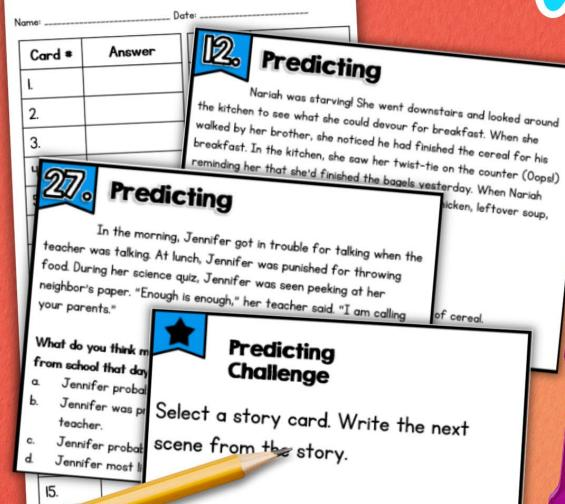
## **Answer Sheet**



## 2nd & 3rd Grade


# Predicting

#### Predicting Ь

Malik has a big test. He had spent the past four evenings studying all of his notes from class. He was sure to get enough sleep all week. This morning, he woke up an hour early to review his notes one more time. He made himself a breakfast of eggs and fruit. Now, it was finally time to see if all of his hard work would

### What do you think will most likely happen next?

- Malik will not get to school in time for the test. Malik will probably fail his test.
- Malik will probably do well on his test. Malik will realize it is Saturday, and his test isn't today.



## Ways to Use Task Cards

## I. Centers

- 2. Scoot: Pass out one card for each student. Set a timer and say, "scoot!" when the timer goes off. Students move seats to the next card. They continue to rotate until they are back at their original seat.
- 3. Scavenger Hunt: Hide cards around the room. Students search for cards and answer them.
- **4. Jenga:** Number Jenga blocks. Students stack the blocks, then take turns pulling blocks. Students answer the corresponding number card.
- 5. Whole class practice: Teacher displays card on the projector. Students answer on mini white boards.
- 6. Exit Tickets: Give each student a task card at the end of the lesson. Have them answer on a sticky note.

### Predicting

Malik has a big test. He had spent the past four evenings studying all of his notes from class. He was sure to get enough sleep all week. This morning, he woke up an hour early to review his notes one more time. He made himself a breakfast of eggs and fruit. Now, it was finally time to see if all of his hard work would pay off.

#### What do you think will most likely happen next?

- a. Malik will not get to school in time for the test.
- b. Malik will probably fail his test.
- c. Malik will probably do well on his test.
- d. Malik will realize it is Saturday, and his test isn't today.



b

### Predicting

Rashid felt so much better after his cold shower. He had gotten up this morning and ran 12 miles. He woke up early to try and beat the heat; however, it was already 85 degrees and humid when he had started his run. He was completely drenched in sweat and exhausted by the time he had finished. His shower helped, but he just realized how starving he was after such a long run.

#### What will Rashid most likely do next?

- a. Rashid will probably go find something to eat.
- b. Rashid will probably go watch television.
- c. Rashid will most likely do his homework.
- d. Rashid will probably go for another run.



1.2

10

\*

Boches

gullo '

## Predicting

Jada was excited to be going to the beach with her best friend's family. They would be staying right on the beach for three full days! Her favorite thing to do at the beach was use her boogie board. The last time she went to the beach, however, Jada had forgotten to put on sunscreen. Her sunburn was extremely painful.

#### What will Jada likely do?

- a. Jada will probably be sure to pack a lot of snacks.
- b. Jada will probably be sure to pack a lot of sunscreen.
- c. Jada will probably skip boogie boarding at the beach.
- d. Jada will probably stay inside.

## Predicting

Layla had been driving for so long! Her gas tank was almost empty. She also realized she could go for a snack because she was hungry! Layla really needed to use the restroom as well.

#### Where is Layla most likely to stop?

- a. Layla will most likely stop at a restaurant.
- b. Layla will probably go to a school.
- c. Layla will probably drive back home.
- d. Layla will probably drive to a gas station.

**Answer Key** 



Card #	Answer	Card #	Answer
Ι.	С	16.	С
2.	В	17.	D
3.	А	18.	A
Ч.	D	19.	В
5.	D	20.	A
6.	А	21.	С
7.	D	22.	В
8.	А	23.	D
<b>q</b> .	В	24.	С
10.	С	25.	A
II.	D	26.	С
12.	D	27.	В
13.	A	28.	В
14.	В	29.	D
15.	С	30.	A

Card #	Answer	Card #	Answer
l. –	С	16.	С
2.	В	17.	D
3.	Α	18.	Α
Ч.	D	19.	В
5.	D	20.	Α
6.	Α	21.	С
7.	D	22.	В
8.	Α	23.	D
<b>q</b> .	В	24.	С
10.	С	25.	Α
11.	D	26.	С
12.	D	27.	В
13.	Α	28.	В
14.	В	29.	D
15.	C	30.	Α

## **Answer Sheet**

**Answer Sheet** 

Name: \_\_\_\_\_ Date: \_\_\_\_\_

Name:		Date:	
Card #	Answer	Card #	Answer
I.		I6.	
2.		17.	
3.		18.	
Ч.		I9.	
5.		20.	
6.		21.	
7.		22.	
8.		23.	
۹.		24.	
10.		25.	
11.		26.	
12.		27.	
13.		28.	
14.		29.	
15.		30.	


Card #	Answer	Card #	Answer
l.		l6.	
2.		17.	
3.		18.	
Ч.		I9.	
5.		20.	
6.		21.	
7.		22.	
8.		23.	
<b>q</b> .		24.	
IO.		25.	
II.		26.	
12.		27.	
13.		28.	
14.		29.	
15.		30.	

## Terms of Use

### How Can I Use This Resource?

Thank you for trusting MagiCore®. Our mission is to create resources that support teachers and promote student success. Please note that this resource is licensed for use by a single teacher in a classroom setting. If you need to use this resource with more than one teacher and/or across multiple classrooms, additional licenses are available at a discount. You can purchase additional licenses by visiting your TPT "Purchases" page and then selecting "Download Additional Licenses" or by

contacting me at julie@magicorelearning.com.



- Use this resource personally or with your own children.
- Use this resource in your own classroom with your students.
- Provide this resource to your students to use at your instruction.

Good to Go

- Print and/or copy for use in your own classroom.
- Provide printed pages to a substitute teacher with the sole purpose of instructing your students.
- Share with your students via a secure document portal or electronic learning platform that requires individual user verification and limits access to only the students in your own classroom (e.g. Google Classroom).
- Review this resource with others with the sole purpose of recommending it to others for purchase, provided you share one of the links below:

#### https://magicorelearning.com/

#### https://www.teacherspayteachers.com/Store/Magicore



- Share with others to use personally.
- Share with others to use in another classroom.
- Print or copy any page(s) and distribute them to other teachers or other classrooms.
- Publish or host online in a manner where any of the material is accessible to anyone who is not a student in your own classroom., including but not limited to personal, classroom, or district websites that are accessible to the general public.
- Use this resource commercially (e.g. Outschool).
- Publish, sell, or otherwise distribute this product to anyone in manner inconsistent with these terms of use.

© Copyright 2019, 2024. All rights reserved. The unlicensed reproduction or distribution of this product is strictly prohibited. Permission is granted to the original purchaser or licensee to make copies to use with students and/or to assign to students digitally providing it is only available to students being taught directly by the purchaser. Posting this product online in any manner where it can be accessed by the general public is strictly forbidden. Commercial use, including but not limited to online or in person classes, is prohibited. Contact julie@magicorelearning.com for commercial licensing information. Sharing without permission or hosting online in a public manner is a violation of the Digital Millennium Copyright Act (DMCA). These terms may be updated at any time. You can see the most up to date Terms of Use at https://magicorelearning.com/terms-of-use. MagiCore® is a registered trademark of Common Core Kingdom, LLC.

## Let's Connect! www.magicorelearning.com



https://www.teacherspayteachers.com/Store/Magicore



https://www.facebook.com/Magicorelearning/



https://www.instagram.com/magicorelearning



https://www.pinterest.com/magicorelearning/





Julie@magicorelearning.com











CREDITS





graphics POND

## DID YOU ENJOY THIS RESOURCE? LEAVE US A REVIEW ON TPT

Reviews help other teachers know if this resource is a good fit for them.

Reviews also help our resources show up when teachers search!

RECOMMENT

- Head over to My Purchases to leave a review!
- Have a question? Have a problem with the resource? You can reach out to me directly so I can make it right.

HERE TO LEAVE A