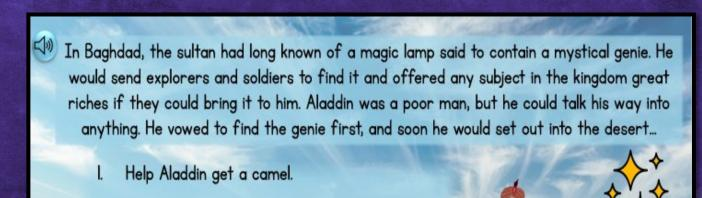
3rd Grade

# Story Structure Find the Genie Escape Room

PRINTABLE • GOOGLE • WEBSCAPETM



- 2. Help Aladdin barter for a falcon.
- Help Aladdin make a trade for a monkey companion.
- Help Aladdin find the lamp.

After each
challenge,
make a wish and
take it to your
own magic lamp!

Let's Go!

#### Find the Genie!

Students won't realize they are practicing Story
Structure! They will be immersed in the storytelling and our original videos as they complete reading comprehension challenges.



# Challenge #1 If the passages and ver the questions at story structure. If your answers to Aladdin get a gel. If a wish after the lenge and take it to your magic lamp safekeeping!

#### The Car Track

Antonio finished designing and building his car track after an entire afternoon dedicated to the task around his bedroom, and he'd even made a tunnel with an old shoebox. The time to test the track had finc was so excited so he put his favorite toy car at the start line. He let go with anticipation, and the car race full speed. One second later, however, it got stuck. Exactly where the track went uphill.

"It must be too steep," Antonio said, scratching his head

His cat, Ruffles, meowed in agreement

Antonio lowered the track and tested the car again. This time, it went farther but flew off the track when it hit the entrance of the tunnel. The opening of the shoebox was too small so the car couldn't pass through. Antonio used a pair of scissors to make the openings at both ends larger. It wasn't an easy task with his blue and purple sparkly kid scissors, but he made do.

"Let's try again, Ruffles," Antonio said.

Ruffles came a bit closer and sat by the edge of the track. Her big yellow eyes focused on the car as Antonio let it loose again.

The car sailed down the track, making it over the small hill. It shot through the tunnel while Ruffles tracked it with wide eyes. Antonio was ready to cheer, but Ruffles put her paw on the track, knocking the car off before it reached the end.

"Ruffles!" Antonio grabbed another toy car. He rolled it toward Ruffles.

The cat scurried after that car. Antonio sent another one down the track. It made it to the end! His track was a cross.

ogala Ba

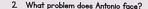
### 4 Reading Challenges

- Challenges focused on story structure
- Each challenge takes about 20-30 minutes
- 8 short fiction passages
- Multiple choice questions
- Passages in 2<sup>nd</sup>-3<sup>rd</sup> Grade Text
   Complexity band (420L-820L)
- Passages and questions are scaffolded





- b Ruffles
- c. Antonio
- d. The car track



- a. There aren't enough pieces to complete the car track.
- b. The car keeps getting stuck as it races around the track.
- c. Ruffles keeps meowing and distracting Antonio.
- d. Ruffles keeps laying down on the track so the car can't pass.

#### 3. How does Antonio solve the problem?

- a. Both times the car gets stuck, Antonio fixes the track and tries again.
- b. Antonio uses a different car on the track.
- c. Antonio give Ruffles a treat to distract her from laying on the track.
- d. Both times the car gets stuck, Antonio asks his mom for help fixing the track.

#### Challenge #4

- Read the passages and answer the questions about story structure.
- Use your answers to help Aladdin find the lamp.
- Make a wish after the hallenge and take it to ur own magic lamp safekeeping!!

#### Lamp!

Enter your answers in the Genie Decoder to see if you are ready to help Aladdin find the lamp.



Scan the QR code or <u>click</u> here to view the video.

DO NOT go to the next page until you've answered the question on your brochure!



I put the finishing touches on my drawing. It was a Pterodactyl, the most terrifying creature of all time, and my personal favorite. Drawings of Pterodactyls covered the walls of my room, and my bookshelves were packed with books and magazines about them, too. The drawing I had made today was my best one yet because I had gotten the huge wings just right. Even the blend of colors was perfect. It looked so real; I couldn't wait to show my grandma.

 ${
m I}$  stood up from my desk in my bedroom. Taking the drawing,  ${
m I}$  left to find Grandma who was probably outside fixing that broken, old tractor ${
m L}$  again.

A weird screeching sound made me stumble to a stop. I turned in a complete circle, searching for the source of the noise. No one else was around.

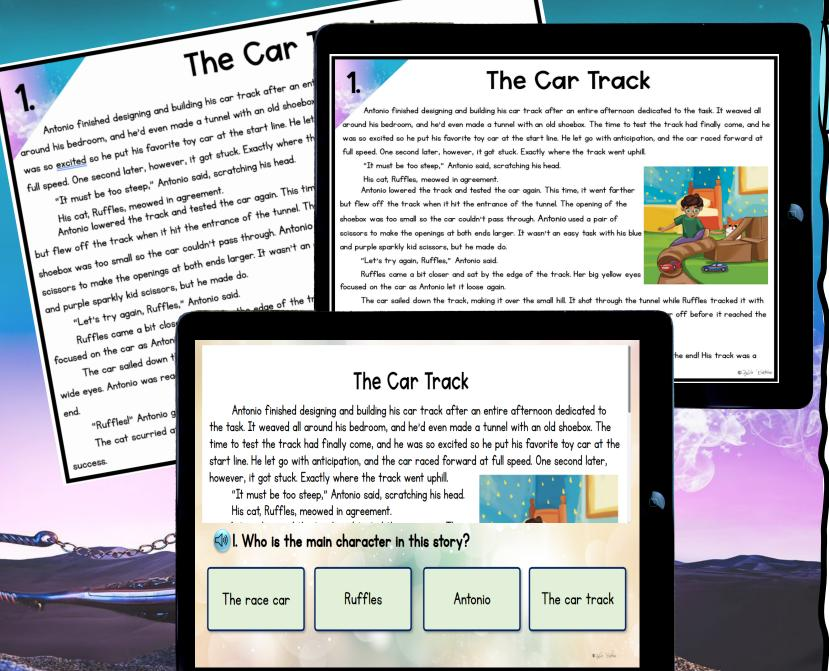
- I. What was the main character's problem in this story?
  - a. The main character's grandma couldn't get her tractor to work.
  - b. The Pterodactyl that the main character drew came to life.
  - c. The Pterodactyl that the main character drew was perfect, but there was no wall space for it in the bedroom.
  - d. The main character's grandma drew a Pterodactyl that came
- 2. How did the main character's grandma feel when she saw the
  - a. She got very scared and ran away.
  - b. She was very confused and thought it was a dream.
  - c. She didn't seem shocked at all, just a little a
  - d. She didn't care at all. She just



# 4 Reading Challenges

- Themed videos integrated throughout the Escape Room to keep kids engaged.
- Students work in groups, partners, or independently.





#### 3 Versions

- Print
- Google Slides
- Webscape<sup>TM</sup> (Our most popular experience)

	PDF ■	Google Slides	Webscape™ €
Format Type	Printable	Digital	Digital
Device	N/A	Any Device	Any Device
Required Prep	Print & Go	Copy & Share	Zero Prep
Student Answers	Printable Answer Pamphlet	Google Sheets Decoder Tool	Integrated Challenge Hub
Self Correcting	Includes Answer Key	Self Correcting	Self Correcting
Custom Videos	QR Codes	Embedded You Tube	Embedded
Audio Readings	N/A	No Audio Readings	Contains Audio Readings
Navigation	N/A	Student Directed	Automatically Advancing
Extras	Early Finish Challenges	Movable Pieces	Interactive Animation

#### 3 Versions

- Print
- Google Slides
- Webscape <sup>TM</sup> (Our most popular experience)





#### Print

- Cut and paste stamps for each challenge
- Easy to follow
- Optimal for group or partner work
- Recording brochure for answers
- Self-checking decoder
- Certificate of completion







#### Ooops!

You forgot to give a wish to the person who gave you the camel.



YOU MUST STAY QUIET FOR 5 MINUTES. NO SPEAKING!

#### Print

 OOPS! Cards for differentiation



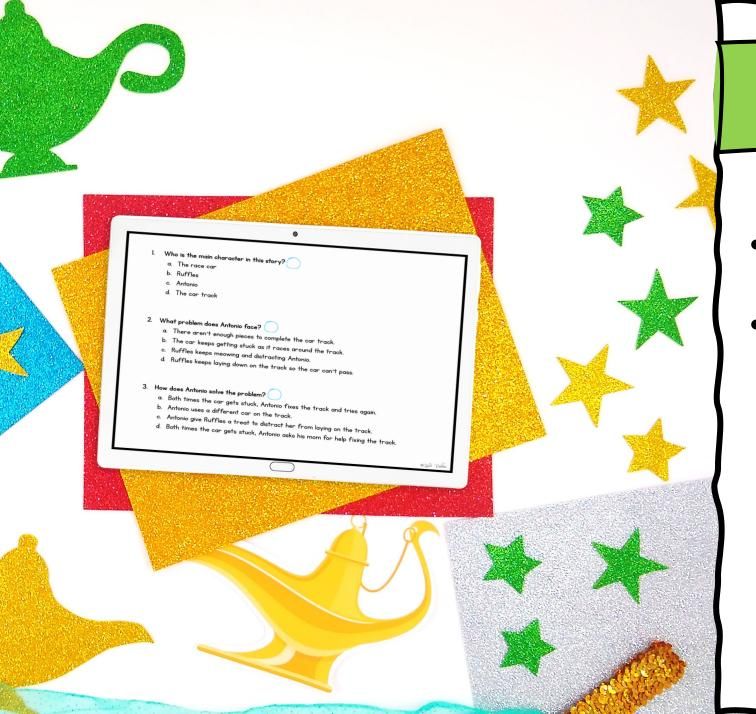


Webscape TM

- Most interactive experience
- Self correcting
- Embedded videos
- Embedded audio
- Animation
- Simple navigation








## Google Slides

- Three problems per slide
- Students drag to circle their answers





# Google Slides

- Toggle to self-checking decoder
- Decoder will prompt at the end of each challenge whether students are correct or need to check their work.

## Looking for More?

