



Way to go, leading the parade away from disaster! You're a great leader!



Collect the right-turn road sign to track your altered parade route.

Escape the Parade!

Students won't realize they are practicing Reading Comprehension skills! They will be immersed in the storytelling and our original videos as they complete reading comprehension challenges.



Challenge #1

- Watch the video explaining the challenge.
- 2. Read the passages and answer the questions.
- Enter your answers onto the Thanksgiving Day Brochure to see if you are ready to avoid the flock of pigeons blocking the parade route.
- Cut out and paste the road sign onto your parade map to alter your route and continue leading the Thanksgiving Day Parade.

the Macy's parade warehouse. They are stored in small containers for another year. People can watch the balloons be inflated on the day before Thanksgiving on 77th and 8th Streets, between Central Park West and Columbus Avenue.

The Macy's Thanksgiving Day Parade has had its obstacles through the years. From 1942–1944, there were no parades due to World War II. The rubber and helium meant for balloons went to the American military, instead. In 1957, wet weather caused the hat

of a Popeye balloon to fill with water. It eventually spilled and drenched spectators. This same mishap occurred in 1962 with the hat on a Donald Duck balloon. Six days after the assassination of President John F. Kennedy in 1963, the country debated whether or not to hold the parade. In the end, organizers decided to have the parade in hopes of raising the nation's spirits during that time. In 1971, heavy rains grounded all the glant balloons for the first time. A Superman balloon lost his arm after getting snagged on a tree branch in 1985. Winds reached 40 miles an hour during the 1997 parade, making the balloons difficult to control. One

20, the Macy's Thanksgiving Day Parade was scaled

in a small area near Macy's main store. In

I-I9 pandemic.

inals the official start of the holiday season. acy's Thanksgiving Day Parade in person or



- a. The best family gathering
- b. The start of the holiday season
- c. The delicious meal they will have on Thanksgiving
- d. A day of fun, family, and laughter

5. According to the text, when and where can people watch the Macy's Thankegiving Day Pan halloons he inflated?

- a. Just hours before the parade, on 77th and 81st near Central Park
- b. In West Central Park, the day before the parade
- c. On 77th and 81st Streets, between Central Park West and Columbus Avenue, th
- d. On Columbus Park West and Central Avenue, the day before the parade

6. Which of the following challenges has occurred during a previous Macy's Thanksgive Day Pa


- a. A spectator pranked the audience by putting a huge diaper on the Micky
- Rain filled the hats of Donald Duck and Popeye (during two different overflowed and drenched spectators.
- c. A massive cupcake balloon with a lit candle caught on fire, causing t
- d. A Superman balloon lost his arm after a spectator accidentally poke



Challenges focused on Reading
 Comprehension skills

- Each challenge takes about 20–30 minutes
- 3 nonfiction passages, and 3 fiction passages
- Multiple choice questions
- Passages in 4th-5th Grade Text
 Complexity band (740L-1010L)
 - Passages and questions are scaffolded





Challenge #2

- Watch the video explaining the challenge.
- Read the passages and answer the questions.
- Enter your answers onto the Thanksgiving Day Brochure to see if you are ready to avoid the students blocking the parade route.
- Cut out and paste the road sign onto your parade map to alter your route and continue leading the Thanksgiving Day Parade.

Pumpkin Pie

Pumpkin pie is a favorite Thanksgiving dessert. You can make this scrumptious pie for yourself by following this simple recipe.

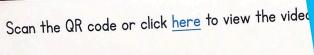
Ingredients:

- I refrigerated rolled pie crust
- 115 oz can pumpkii
- 15 oz can sweetened condensed milk
- 2 eggs
- I teaspoon cinnamon
- ½ teaspoon each nutmeg, ginger, and salt

Instructions

- I. Preheat the oven to 425 degrees Fahrenheit.
- 2. Unroll the refrigerated pie crust and press into a 9-inch pie plate.
- Combine the remaining ingredients in a large mixing bowl.
- 4. Beat on medium speed until the contents are well blended, about I minute.
- Pour pumpkin mixture into prepared pie plate.
- 6. Flute the edges of the pie crust to create a crust dough to cut out to





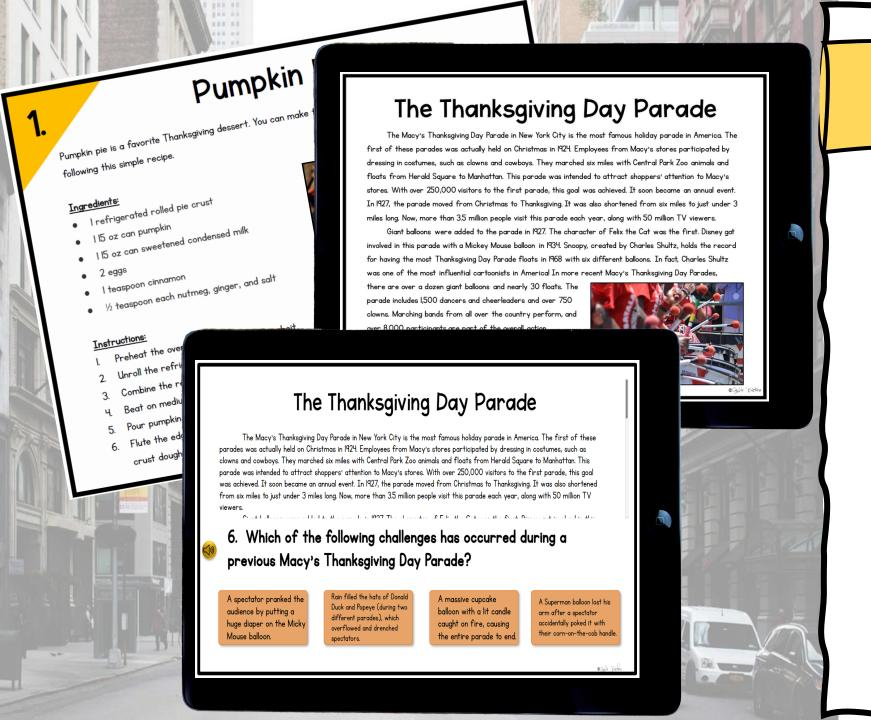




4 Reading Challenges

- Themed videos integrated throughout the Escape Room to keep kids engaged.
- Students work in groups, partners, or independently.





3 Versions


- Print
- Google Slides
- WebscapeTM (Our most popular experience)

	PDF ■	Google Slides	Webscape [™]
Format Type	Printable	Digital	Digital
Device	N/A	Any Device	Any Device
Required Prep	Print & Go	Copy & Share	Zero Prep
Student Answers	Printable Answer Pamphlet	Google Sheets Decoder Tool	Integrated Challenge Hub
Self Correcting	Includes Answer Key	Self Correcting	Self Correcting
Custom Videos	QR Codes	Embedded You Tube	Embedded
Audio Readings	N/A	No Audio Readings	Contains Audio Readings
Navigation	N/A	Student Directed	Automatically Advancing
Extras	Early Finish Challenges	Movable Pieces	Interactive Animation

3 Versions

- Print
- Google Slides
- Webscape TM (Our most popular experience)





Print

- Cut and paste stamps for each challenge
- Easy to follow
- Optimal for group or partner work
- Recording brochure for answers
- Self-checking decoder
- Certificate of completion

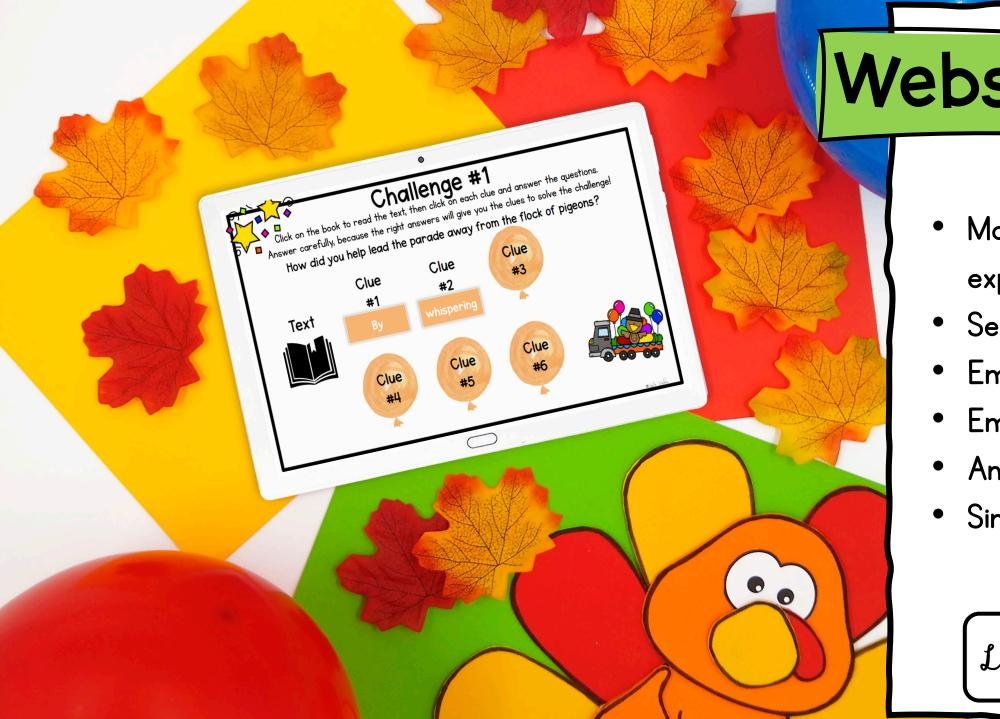




Print


• 00PS! Cards for differentiation





Webscape TM

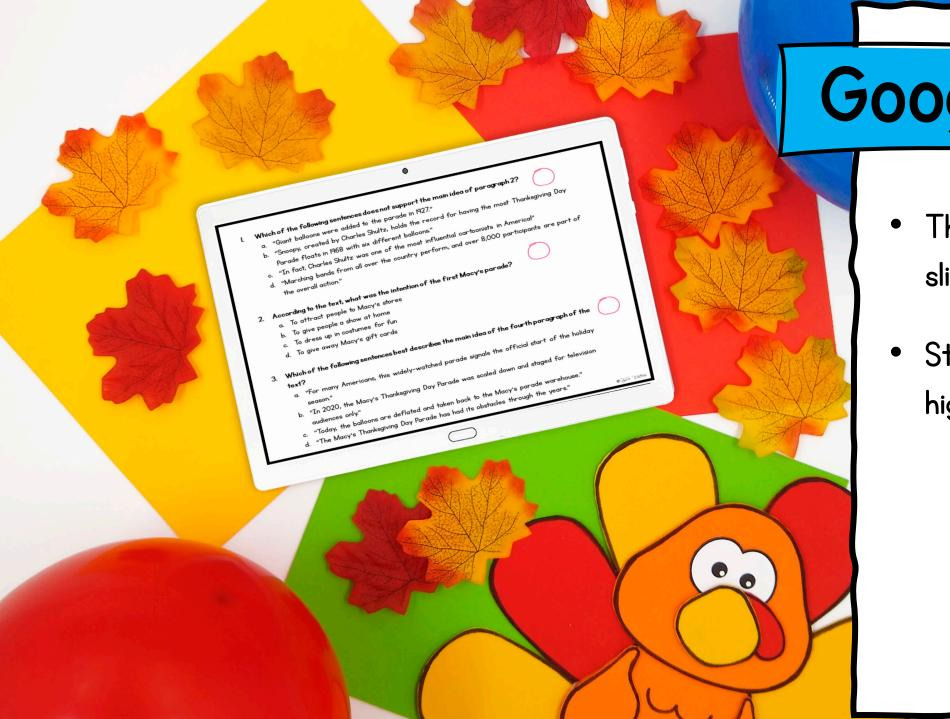
- Most interactive experience
- Self correcting
- Embedded videos
- Embedded audio
- Animation
- Simple navigation





Webscape TM

- No log ins or sign ups
- Works with any device that has an internet connection and web browser
- Zero prep! Just share the link with your students.

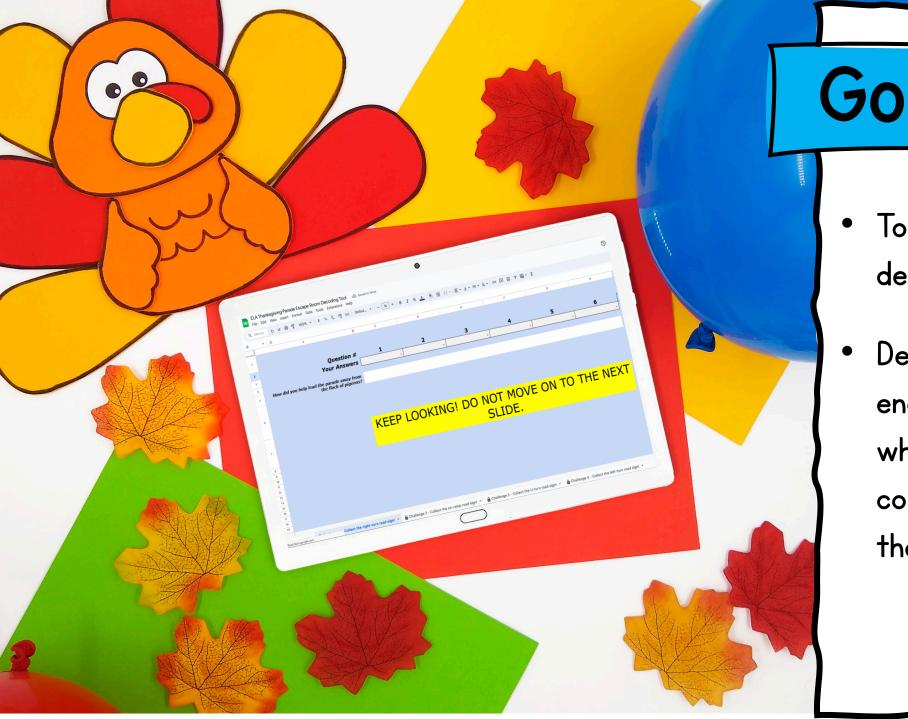


Google Slides

• Three problems per slide

 Students drag to highlight their answers





Google Slides

 Toggle to self-checking decoder

 Decoder will prompt at the end of each challenge whether students are correct or need to check their work.



Looking for More?

