000 Date Quiz Fill in the blanks with the words from the word bank. Some words may be used nore than once. refugees migrant asylum seeker immigrants

America is a land of inmig. g. a. . . People continue to immigrate to

Vocabulary Sort



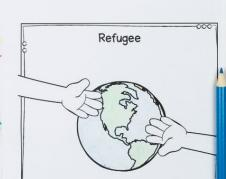
STORY

Match the vocabulary words to the definitions.

Refugee

Asylum Seeke

Nrite a paragraph sun



A <u>Refugee</u> is a person living in another country who is "forced"

America is a diverse___ country. It is made up of immigrants. Immigrants continue to come to Americ

America is Diverse

Videos, Lessons & Worksheets

Feet, Two Sandals iren Lynn Williams

America From Africa

to become a doctor

UN

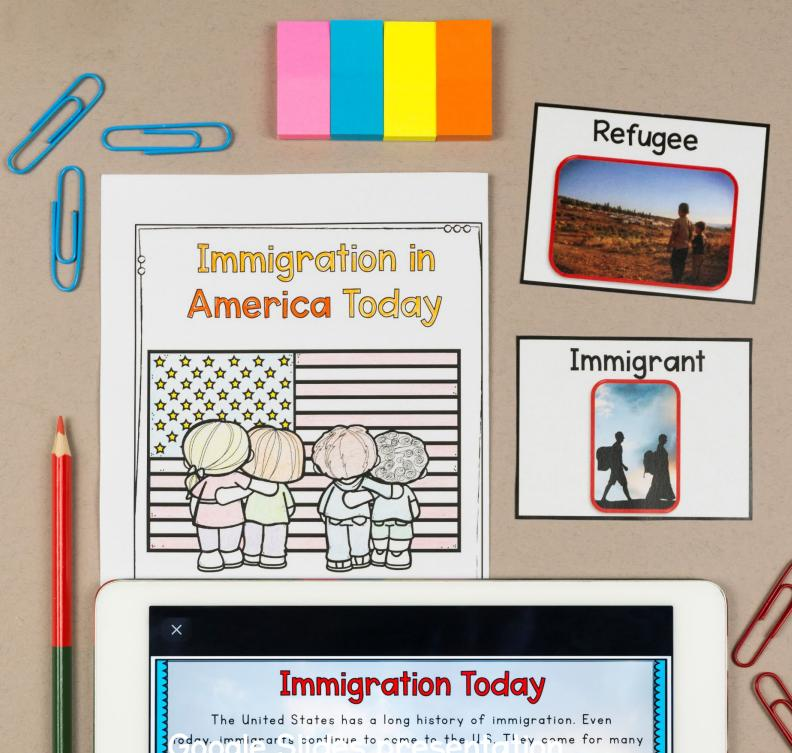
hadra Mohammed

Dreamers

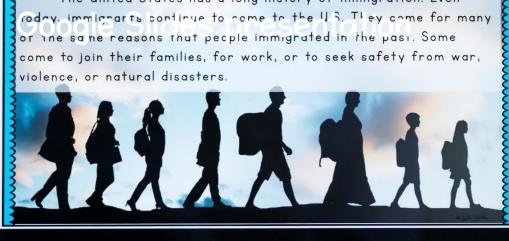
by

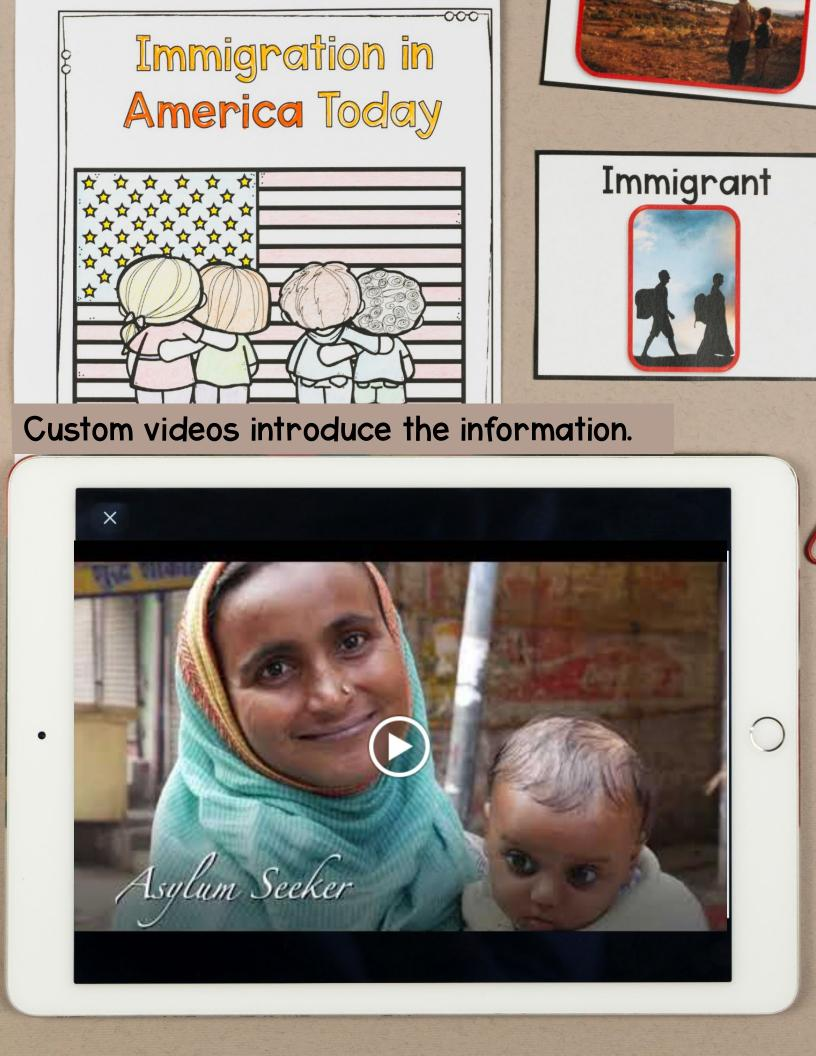
Yuyi Morales

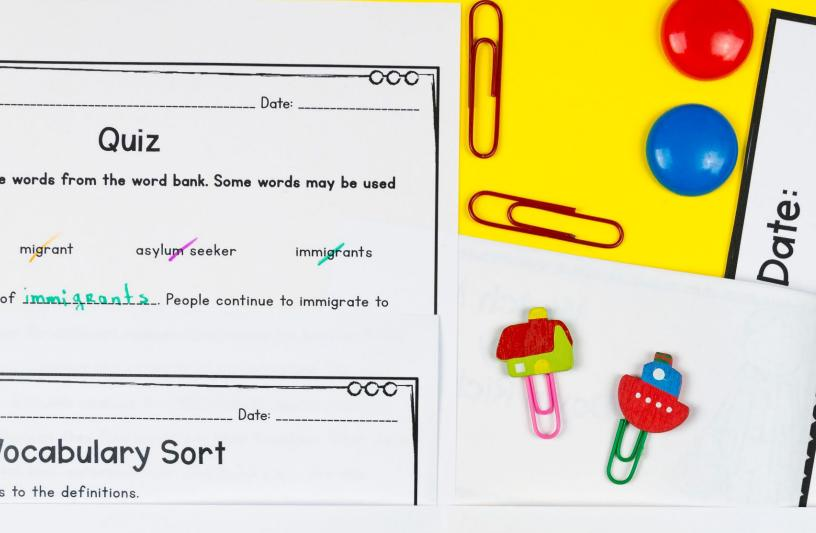
Date:





or the same reasons that people immigrated in the past. Some come to join their families, for work, or to seek safety from war, violence, or natural disasters.



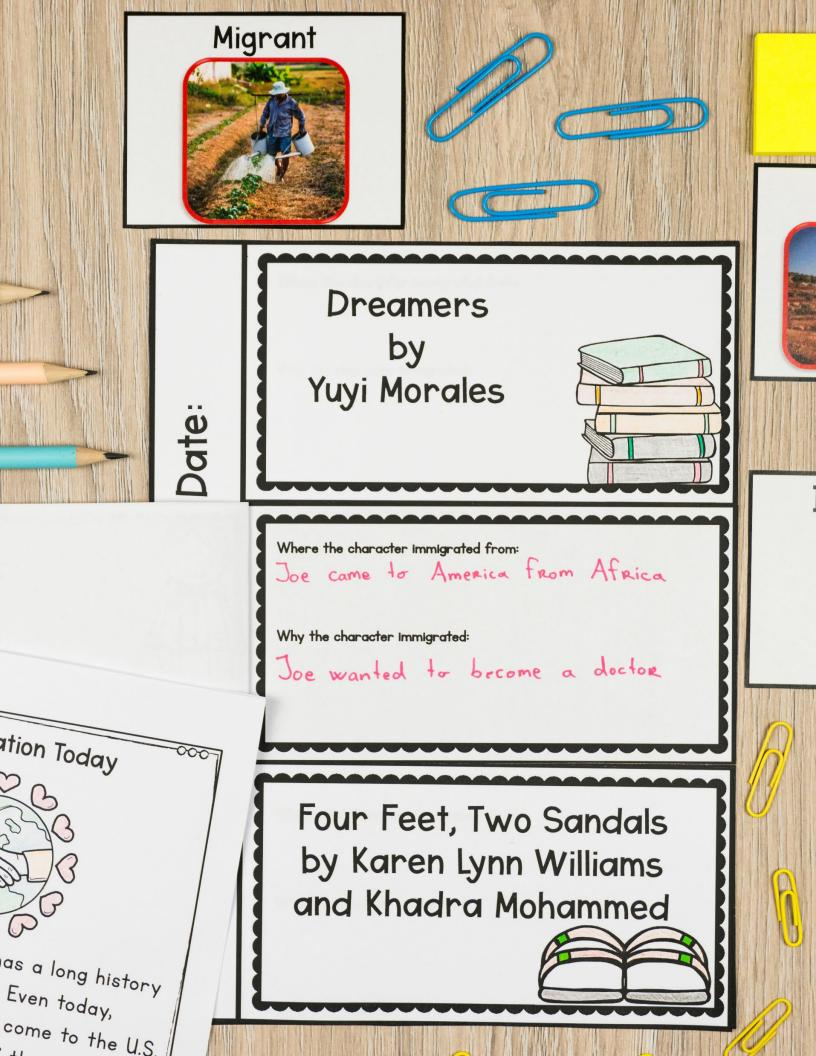








America is a <u>diverse</u> country. It is made up of immigrants. Immigrants continu to come to America and



Unit 7: Immigration in America Today

Preparation:

- Print the vocabulary cards, student books, and worksheets before beginning. Each student will need their own copy of the book and worksheets.
- Picture Book or Read-Aloud: Dreamers by Yuyi Morales, Watch Me by Doyin Richards, and Four Feet, Two Sandals by Karen Lynn Williams & Khadra Mohammed
- Prepare your technology to present the PowerPoint presentation and view the videos.

Day I: Tell students that this unit is about immigrants coming to America in present time. We will be learning about the different reasons why immigrants come to America today. Show students the vocabulary cards to introduce key vocabulary words. Distribute the K.W.L. chart. Have students share what they know about immigration. Discuss what students are wondering or want to know. Tell students that at the end of this lesson, they will fill in what they learned.

Day 2: Distribute the *Immigration in America Today* book. Tell students that you will be going through a presentation together and along the way, students will find clues to fill in their books.

Begin the presentation. Review the key vocabulary, and review through slide 8 (Generations of Immigrants). While you go through the presentation, students should fill in their books. Give them time to color the pictures, as well.

Day 3: Review the vocabulary. Complete presentation slides 9–14 (America is Diverse).

Day 4: Complete vocabulary review sheet. Allow students time to complete their books.

Day 5: Read aloud the book *Watch the Stars Come Out* by Diane Goode. Discuss the questions provided during and after the read-aloud.

Day 6: Read aloud the book *Dreamers* by Yuyi Morales. Complete the foldable flap for this book.

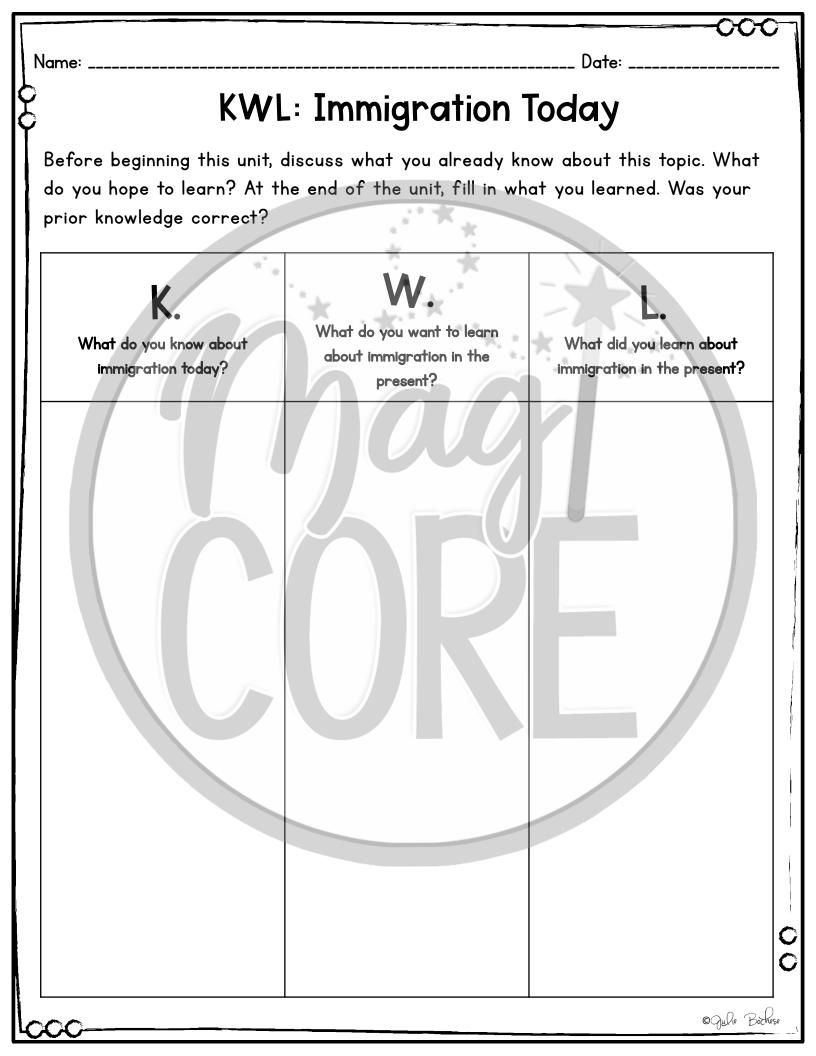
Day 7: Read aloud the book Watch Me by Doyin Richards. Complete the foldable flap for this book.

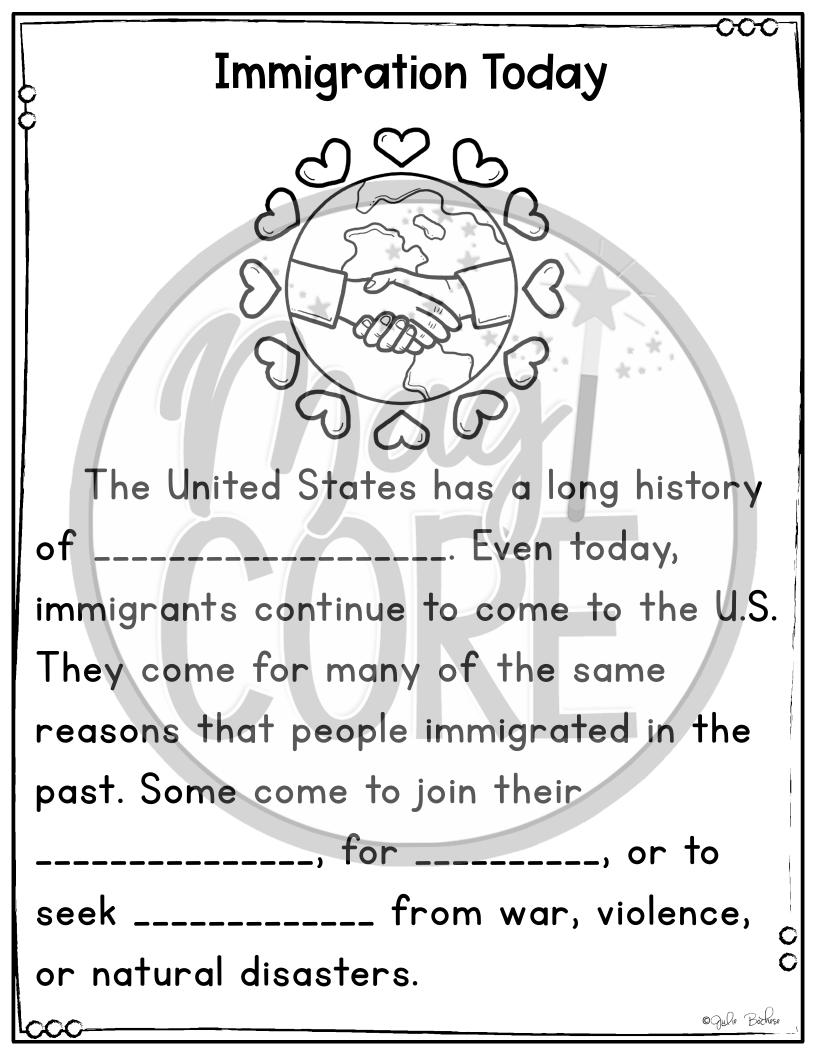
Day 8: Read aloud the book *Four Feet, Two Sandals* by Karen Lynn Williams & Khadra Mohammed. Complete the foldable flap for this book.


Day 9: Complete reflections page on the three picture books.


Day IO: Give students the lesson quiz. Finally, work as a class to fill in the "L" portion of the K.W.L. Be sure to discuss any misconceptions students had about immigration in America today.

Ogulie Bothese











Terms of Use

How Can I Use This Resource?

Thank you for trusting MagiCore®. Our mission is to create resources that support teachers and promote student success. Please note that this resource is licensed for use by a single teacher in a classroom setting. If you need to use this resource with more than one teacher and/or across multiple classrooms, additional licenses are available at a discount. You can purchase additional licenses by visiting your TPT "Purchases" page and then selecting "Download Additional Licenses" or by contacting me at julie@magicorelearning.com.



- Use this resource personally or with your own children.
- Use this resource in your own classroom with your students.
- Provide this resource to your students to use at your instruction.
- Print and/or copy for use in your own classroom.
- Provide printed pages to a substitute teacher with the sole purpose of instructing your students.
- Share with your students via a secure document portal or electronic learning platform that requires individual user verification and limits access to only the students in your own classroom (e.g. Google Classroom).
- Review this resource with others with the sole purpose of recommending it to others for purchase, provided you share one of the links below:

https://magicorelearning.com/



- Share with others to use personally.
- Share with others to use in another classroom.
- Print or copy any page(s) and distribute them to other teachers or other classrooms.
- Publish or host online in a manner where any of the material is accessible to anyone who is not a student in your own classroom., including but not limited to personal, classroom, or district websites that are accessible to the general public.
- Use this resource commercially (e.g. Outschool).
- Publish, sell, or otherwise distribute this product to anyone in manner inconsistent with these terms of use.

https://www.teacherspayteachers.com/Store/Magicore

© Copyright 2021, 2024. All rights reserved. The unlicensed reproduction or distribution of this product is strictly prohibited. Permission is granted to the original purchaser or licensee to make copies to use with students and/or to assign to students digitally providing it is only available to students being taught directly by the purchaser. Posting this product online in any manner where it can be accessed by the general public is strictly forbidden. Commercial use, including but not limited to online or in person classes, is prohibited. Contact julie@magicorelearning.com for commercial licensing information. Sharing without permission or hosting online in a public manner is a violation of the Digital Millennium Copyright Act (DMCA). These terms may be updated at any time. You can see the most up to date Terms of Use at https://magicorelearning.com/terms-of-use. MagiCore® is a registered trademark of Common Core Kingdom, LLC.

Let's Connect! www.magicorelearning.com



https://www.teacherspayteachers.com/Store/magi core



https://www.facebook.com/MagiCoreLearning/



https://www.instagram.com/magicorelearning/

https://www.pinterest.com/magicorelearning/_shop/



Julie@magicorelearning.com

Looking for more?





CREDITS























